

# **Featuring Western Dressage Classes**

Entries Open Dates – October 1 – October 29, 2021 Video Submission Dates – Up to November 28, 2021 Judging Dates – November 28 – December 8, 2021

Enter at: <u>SpotlightHorseShows.com</u>



WDAA Recognized # 21-201

**Qualifier for:** 

2022 CAWDA Virtual Championship 2022 US National Dressage Classic Regional Championship



ONLINE COMPETITION SERIES



# **Judges and Contacts**

#### Our Judge(s)

Western Dressage: Carolyn Lindholm- R Additional judges may be added as needed

#### **Show Secretary**

Gail Matheus
For show specific questions,
Contact Gail Matheus at Gail@SpotlightHorseShows.com

# **Show Entry Information**

#### **Step 1: Complete Your Entry Form**

Create an account on www.spotlighthorseshows.com

- Select your show
- Select your division (Western Dressage)
- Enter the show office information first You will need your membership numbers for club awards and Western Dressage.
- Filter on your competition level
- Select your classes
  - Note: Copies of the test and pre-qualifying requirement information is found in each of the class details.
- · Check out

#### Step 2: Membership and Competition Level Verification

- Your membership numbers and class selection will be verified prior to confirmation of your show entry.
- This is a WDAA recognized event and WDAA membership is required
- Upon acceptance, you will receive an e-mail with your pre-filled class sign. This must be displayed at the start of your video

#### Step 3: Film and Upload Your Videos

- Read the video rules and follow them carefully
- If you do not already have one, create your YouTube channel and upload your videos.
- Once done, copy and paste the class description and video links on the Video Submission Form found on the show website.

#### Step 4: Judging and Results

- Your classes will be judged the week after the video submission phase ends.
- All judge's decisions are final.
- Results will be posted by the following day.
- Copies of your completed test sheets will be e-mailed to you.

#### Note:

- Management reserves the right to change officials, combine or cancel classes, and modify the schedule to make whatever changes are required by circumstances to the competition specifications.
- Management reserves the right to refuse or require withdrawal of an entry for cause deemed sufficient by Show Management.

In Introductory and Basic classes, riders may ride in either a short (20x40m) or regular (20x60m) court.

# **Awards & Qualifying Information**

#### **CAWDA SPRING FLING SHOW AWARDS**

- Ribbons through 6<sup>th</sup> place will be awarded in all classes.
- High point awards go to the highest scoring Junior, Amateur, Open, and Exceptional Rider which includes coached and lead line classes. (Freestyle scores not included.)
- CAWDA members can earn their Rider Medals at the CAWDA Virtual Shows. See the requirements and rules for earning Rider Medals at <a href="Mailto:CAWDA.org">CAWDA.org</a>. Riders must be CAWDA members at the time scores are earned. <a href="Click here to join CAWDA">Click here to join CAWDA</a>.
- CAWDA virtual shows do not count for the CAWDA "live show" Year End High Point Awards program.

#### CAWDA VIRTUAL CHAMPIONSHIP SHOW RULES

- Riders must be CAWDA Members at the time of qualifying and during the Virtual Championship Show.
- Riders must ride in at least one CAWDA Virtual Show held previously to the CAWDA Virtual Championship Show
- Qualifying Shows for the 2021 CAWDA Virtual Championship show are
  - 2020 CAWDA Virtual Silver Holiday Show
  - 2021 CAWDA Virtual Spring Fling Show
  - 2021 CAWDA Virtual June Bloom Show.
  - 2021 CAWDA Virtual Sizzlin' Summer Show
- Test 3 will be ridden will be ridden in the following award divisions.
- A junior is an individual who has not reached their 18<sup>th</sup> birthday as of 12/21/20.

Intro Junior - Junior Intro Junior - Amateur Intro Amateur - Open

Basic Junior - Junior Basic Junior - Amateur Basic Amateur - Open

Level One - Junior/Amateur

Level One - Open

Level Two - Jr/Am/Open Championship

Level Three - Jr./Am/Open Championship

Level Four - Jr/Am/Open Championship

Freestyle – Open (Jr/Am/Open Riders) -

Level of Choice

# **CAWDA 2021 Virtual Show Schedule**

Spring Fling Show: Entry dates Feb. 27 – Mar. 26

Video Submission Due Date April 25

Judge: Susan Posner

June Bloom Show: Entry dates May 1-21

Video Submission Due Date June 13

Judge: Cynthia Ganem

Sizzlin' Summer Show: Entry dates June

19 – July 10

Video Submission Due Date July 31

Judge: Beth Barritt

Silver Holiday & Virtual Championship

Show: Entry dates Oct 1-29

Video Submission Due Date Nov. 28

Judge: Carolyn Lindholm

# **Other Qualifying Information**

#### WDAA WORLD SHOW

At this time, we do not know what the qualification requirements will be for the 2022 WDAA World Show. We will update the prize list once the qualification requirements are determined by WDAA.

#### WDAA HORSE LIFETIME POINTS AND AWARDS PROGRAM

Scores earned at this show count ½ points toward WDAA Horse Lifetime Points & Awards Program. It is optional to participate in this program. For more information, or to enroll in the program, please visit

www.westerndressageassociation.org/wdaa-horse-lifetime-points-and-awards-program/



#### US NATIONAL DRESSAGE CLASSIC REGIONAL SHOW ADVANCEMENT

Riders who place through 3<sup>rd</sup> are eligible to compete in the Regional Championship for their home state. A qualifying score of 60% is required to advance. See more information at <u>USNDC Information</u>





# **Class Fees**

SILVER HOLIDAY CLASS FEES		
Introductory – Level 2	\$35	
Level 3 – Level 4	\$35	
Musical Freestyle	\$35	

CHAMPIONSHIP CLASS FEES (NOTE: Test 3 will be ridden in all championship classes)					
Level	Class #	Divisions	Fee		
Introductory	IN3-J-Champ IN3-A-Champ IN3-O-Champ	Junior Amateur Open	\$45		
Basic	B3-J-Champ B3-A-Champ B3-O-Champ	Junior Amateur Open	\$45		
Level One	L13-JrAm-Champ L13-O-Champ	Junior and Amateurs Open	\$45		
Level Two	L23-JAMO-Champ	Open (Includes Junior, Amateur, and Open Riders)	\$45		
Level Three	L33-JAMO-Champ	Open (Includes Junior, Amateur, and Open Riders)	\$45		
Level Four	L43-JAMO-Champ	Open (Includes Junior, Amateur, and Open Riders)	\$45		
Musical Freestyle (Level of Choice)	FS-O-Champ	Open (Includes Junior, Amateur, and Open Riders)	\$45		

# WESTERN DRESSAGE DIVISION SILVER HOLIDAY CLASS LIST

**Qualifier for:** 

2022 CAWDA Virtual Show Championships 2022 US National Dressage Classic Regional Championships

Uses WDAA Tests, which can be found at westerndressageassociation.org or in the class information at spotlighthorseshows.com

Enter all tests of the level to be eligible for the All Around Championship Qualifer

zinter um teoto or the level to be engil			Quame.	
Description	Open	Adult Amateur	JR	Gaited
Introductory Level, Test 1	INT1-O	INT1-A	INT1-J	INT1-G
Introductory Level, Test 2	INT2-O	INT2-A	INT2-J	INT2-G
Introductory Level, Test 3	INT3-O	INT3-A	INT3-J	INT3-G
Introductory Level, Test 4	INT4-O	INT4-A	INT4-J	INT4-G
Basic Level, Test 1	BT1-O	BT1-A	BT1-J	BT1-G
Basic Level, Test 2	BT2-O	BT2-A	BT2-J	BT2-G
Basic Level, Test 3	ВТЗ-О	BT3-A	BT3-J	BT3-G
Basic Level, Test 4	BT4-O	BT4-A	BT4-J	BT4-G
Level 1, Test 1	L1T1-O	L1T1-A	L1T1-J	L1T1-G
Level 1, Test 2	L1T2-O	L1T2-A	L1T2-J	L1T2-G
Level 1, Test 3	L1T3-O	L1T3-A	L1T3-J	L1T3-G
Level 1, Test 4	L1T4-O	L1T4-A	L1T4-J	L1T4-G
Level 2, Test 1	L2T1-O	L2T1-A	L2T1-J	L2T1-G
Level 2, Test 2	L2T2-O	L2T2-A	L2T2-J	L2T2-G
Level 2, Test 3	L2T3-O	L2T3-A	L2T3-J	L2T3-G
Level 2, Test 4	L2T4-O	L2T4-A	L2T4-J	L2T4-G
Level 3, Test 1	L3T1-O	L3T1-A	L3T1-J	L3T1-G
Level 3, Test 2	L3T2-O	L3T2-A	L3T2-J	L3T2-G
Level 3, Test 3	L3T3-O	L3T3-A	L3T3-J	L3T3-G
Level 3, Test 4	L3T4-O	L3T4-A	L3T4-J	L3T4-G
Level 4, Test 1	L4T1-O	L4T1-A	L4T1-J	L4T1-G
Level 4, Test 2	L4T2-O	L4T2-A	L4T2-J	L4T2-G
Level 4, Test 3	L4T3-O	L4T3-A	L4T3-J	L4T3-G
Level 4, Test 4	L4T4-O	L4T4-A	L4T4-J	L4T4-G
Freestyle, Intro Level	WDFS-IN	Enter as Open	Enter as Open	Enter as Open
Freestyle, Basic Level	WDFS-B	Enter as Open	Enter as Open	Enter as Open
Freestyle, Level 1	WDFS-1	Enter as Open	Enter as Open	Enter as Open
Freestyle, Level 2	WDFS-2	Enter as Open	Enter as Open	Enter as Open
Freestyle, Level 3	WDFS-3	Enter as Open	Enter as Open	Enter as Open
Freestyle, Level 4	WDFS-4	Enter as Open	Enter as Open	Enter as Open
Costume Freestyle (Intro & Basic)	CFS-I/B	Enter as Open	Enter as Open	Enter as Open
Costume Freestyle (Levels 1-4)	CFS-14	Enter as Open	Enter as Open	Enter as Open
Horsemanship, Intro	HIN	Enter as Open	Enter as Open	Enter as Open
Horsemanship, Basic	НВ	Enter as Open	Enter as Open	Enter as Open
Horsemanship, Level 1	H1	Enter as Open	Enter as Open	Enter as Open
Horsemanship, Level 2	H2	Enter as Open	Enter as Open	Enter as Open
Exceptional Rider, Leadline A Walk	ER-LAW	Enter as Open	Enter as Open	Enter as Open
Exceptional Rider, Leadline A	ER-LA	Enter as Open	Enter as Open	Enter as Open
Exceptional Rider, Leadline B	ER-LB	Enter as Open	Enter as Open	Enter as Open
Coached Test, Test 1 Walk Only	C-1WO	Enter as Open	Enter as Open	Enter as Open
Coached Test, Test 1	C1	Enter as Open	Enter as Open	Enter as Open
Coached Test, Test 2	C2	Enter as Open	Enter as Open	Enter as Open
Coached Test, Test 3	C3	Enter as Open	Enter as Open	Enter as Open
,		•	•	·

## **Other Fees and Refunds**

ADMINISTRATIVE FEES		
Show Office Fee	\$25	
Horse/Class Change Fee	\$25	
Insufficient Funds	\$30	

- Payment: Entries must be completed online at SpotlightHorseShows.com with online entry form by the closing date.
- Payment is accepted through PayPal. All fees are in US dollars. You will have the option to use a credit card or check when using PayPal.
- One show office entry fees allows the same horse and rider team to cross-enter divisions.
- No class or horse changes can be made after the closing date
- Refunds: Entries canceled for any reason prior to the closing date will be refunded, minus the show office
  fee. In the event the competition is canceled, Total Entry Fees minus the office fee will be refunded.
  Thank you for understanding.

#### **Amateur Status Declaration**

To compete in Amateur classes in the Western Dressage Division, competitors are required to provide proof of Amateur status in one of three ways. Declaration can be made at www.spotlighthorseshows.com

- 1. Submit a copy of amateur card from a recognized equestrian sports governing organization (USEF, AQHA, APHA etc.)
- 2. Attest that you are serving an internship for college credit through your respective accredited college program and have never held professional status.
- 3. Attest that you meet the qualifications below.

I attest that, after my 18th birthday, I have not:

- a) Accepted remuneration for riding, driving, showing, training, schooling, or conducting clinics or seminars.
- b) Accepted remuneration for giving riding or driving lessons, lessons in showmanship, instructions in equitation or horse training. (Persons acting as counselors at summer camps, who are not hired in the exclusive capacity of riding instructors, are excluded and persons giving instructions and training to the handicapped are also excluded).
- c) Accepted remuneration AND acted as an agent in the sale of a horse or pony or accepted a horse or pony on consignment for the purpose of sale or training that is not owned by me, my cohabitant, or family member, a farm/ranch/syndicate/partnership/corporation/business I, my cohabitant or family member controls.
- d) Accepted remuneration for the use of my name, photograph or other form of personal association as a horseman in connection with any advertisement or article to be sold.
- e) Accepted prize money in equitation or showmanship classes, except in amateur or owner classes.
- f) Advertised my professional services such as training or giving lessons by way of business cards, print ads, or internet. Exception: The writing of books or articles pertaining to horses.
- g) Accepted a token of appreciation, other than money, for riding, driving, or showing in hand in halter (tokens worth more than \$300 are considered remunerations)

#### **Junior Status**

Riders are eligible to compete as juniors if they are 17 years of age or less at the beginning of the 2021 competition year (December 1, 2020 – November 30, 2021). GR 103.

## **Open Classes**

Any horse or rider may enter an open class if a junior or Amateur class is not available for that test. Example: Musical Freestyles are Open classes where Juniors, Amateurs, and Professionals compete together.

Any rider with a Professional rating may not enter Junior or Amateur classes.

#### **Video Rules**

You may videotape your ride as soon as you have your sign. Remember, the judge can only score what they can see, so follow these guidelines carefully!

**IMPORTANT!** Show Management will review all submissions to ensure adherence to the rules as stated above. If a test does not comply with the rules, Show Management will contact the exhibitor immediately via email or phone. The exhibitor will have 48 hours to resubmit their test from the time of the notification. Please take all guidelines into consideration when preparing your test submissions.

- Use arenas that are as close to regulation size as possible and be sure letters are set appropriately to be viewed by the judge. Cones with large letters on them and poles on the ground to delineate the corners are acceptable. Large letters taped on walls work as well.
- To insure that only videos taped for this competition are used, videos of tests <u>must be</u> unedited from start to finish, including the sign and equipment check. They must be one continuous recording with the horse and rider visible at all times.
- Videos must be filmed in LANDSCAPE orientation.
- The test must be videoed from behind C, where the judge would normally be seated. Try and set the camera 4-5' off the ground. It makes the geometry easier for the judge to see.
- Prior to beginning the test, the PREFILLED CLASS INFORMATION SIGN (including the DATE filmed) must be
  videoed for at least 5 seconds. Remove the sign just before the ride begins. The videographer can hold the
  sign then move back to behind the camera or hold the sign in front of the camera at arm's length while
  also holding the camera. There must be no edits between when the sign is shown and the rider appears.
- Keep the horse in frame, paying close attention to the near corners. On the far side, you can zoom in for clearer judging visibility. The horse and rider must be visible at all times through to the end of the equipment check.
- Make sure to keep the letters in the frame that are elements of the test being performed.
- As soon as the test is finished, the camera must slowly circle the horse and rider showing all equipment and attire, including spurs and whip if used. If the videographer is unable to enter the arena, at G the rider may turn the horse slowly, wait five seconds, then turn slowly to show the second side, and wait an additional 5 seconds to complete filming of the equipment.
- Following equipment check, the rider will dismount and show that two fingers can fit between the
  cavesson or bosal and the horse's cheek. When dismounted, drop the bit so it can be evaluated. NOTE:
  Hold the bridle so as not to obscure the curb strap or curb chain. Demonstrate that the curb strap or
  chain is flexible and is at least ½ inch wide. Make sure the judge can see all parts of the bridle, including
  bit and reins clearly. Exceptional riders are exempt from this portion.
- WDAA equipment and apparel rules apply to the Western Dressage division.
- The test pattern may be called, but Coaching during the test is not allowed (unless specified).
- Videos must be in focus.
- The natural background sound for the test must be audible. Tests with no sound will not be accepted.
- Bridle and saddle pad numbers are not allowed.
- Only video links from YouTube will be accepted.

# 2022

# US NATIONAL DRESSAGE CLASSIC REGIONAL CHAMPIONSHIP QUALIFER

1 Venue | 2 Championship Levels | 3 Sports

Qualifying Period: January 1 – August 15, 2022

Regional Championships: August 16 – September 19, 2022

National Finals: September 20 – October 24, 2022

#### **GROUP QUALIFIERS**

- Enter any Spotlight Dressage show designated as a qualifier
- Top 3 riders from each class are automatically qualified for the on-line regional championships.
- · Enter all classes of the level to be eligible for the All Round Championship for that level
- Minimum qualifying scores required to advance to regionals

#### **REGIONAL CHAMPIONSHIPS**

- There are 7 regions
- Top 10 riders from each championship are qualified for the National Finals.
- Minimum qualifying scores required for Finals

Riders can participate in any show qualifier nationwide but will represent their home state in the Regional Championships

#### NATIONAL FINALS

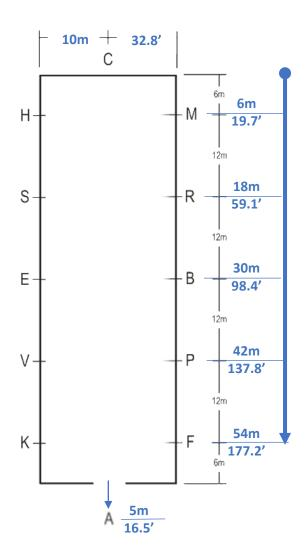
- Two Champions per Level
  - All-Around Champion
  - Level Champion

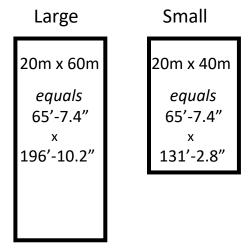




#### **Arena Sizes**

Be aware that some test call for a small arena and others for a large arena. Below are the dimensions needed for you to set up your arena at home.

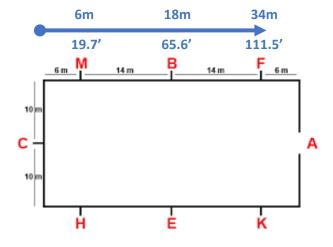




#### In the LARGE arena:

 Place a mark on the long rail at the following distances from the corner:

- Place your letters 2 feet from the rail as these marks
- · Repeat on the other long side



#### In the SMALL arena:

 Place a mark on the long rail at the following distances from the corner:

- Place your letters 2 feet from the rail as these marks
- Repeat on the other long side
- C is 10m (or 32.8') in on the short side. Place that letter 2' from the rail as well.

# WESTERN DRESSAGE ASSOCIATION®

OF AMERICA

#### **GUIDELINES FOR GAITED HORSES**

There are a significant number of gaited horse breeds (about 30 in North America), all with gaits specific to their breed. In Western Dressage competition, the gaited horse will perform a saddle gait in place of the jog. The saddle gait selected should be the gait in which the horse is balanced and athletically comfortable performing. The saddle gait is a 4 beat lateral or diagonal gait, timely and evenly performed. The tempo, rhythm and foot falls of the gait they choose to show must not change throughout the test. The true four beat gait the horse performs, should be able to be ridden in a working, lengthened, free and collected manner as the Western Dressage test calls for.

#### All rules can be found in the USEF Rule Book under Western Dressage.

#### WD106 Saddle Gait

The saddle gait has a noticeable increase in cadence from the working walk. Excessive speed or slowness will be penalized.

- 1. In lieu of a jog, gaited horses perform gaits of various rhythms and footfalls. The gaited horse will perform a saddle gait in place of the jog.
- 2. The saddle gait may be either a lateral or diagonal gait, timely and consistently performed. The tempo, rhythm and foot falls of the gait the rider chooses to perform must not change throughout the test. The gait the horse performs, should be able to be ridden in a working, lengthened, free and collected manner as the Western Dressage test specifies.
- 3. The quality of the saddle gait is judged by general impression, i.e. the regularity and rhythm of the steps, the cadence and impulsion. This quality originates from the horse having a supple back and well engaged hind quarters, and the ability to maintain the same rhythm and natural balance in all variations of the saddle gait.
  - a. Collected Saddle Gait. The horse, remaining "on the bit", moves forward with the neck raised and arched and showing clear self-carriage. The head approaches the vertical position and a light contact is maintained with the mouth. The hocks are well-engaged and must maintain an energetic gliding impulsion, enabling the shoulders to move more freely. Although the horse's steps are shorter than in the other saddle gaits, elasticity and cadence are not lessened.
  - b. Working Saddle Gait. With an energetic, regular consistent rhythm; the horse must go forward with consistent and elastic steps. The back must be relaxed and the shoulders free, while there is an obvious push from the hindquarters. The hind legs actively glide under the horse. The horse must show proper balance and maintain light contact with the bit. The horse's nose must be on or slightly in front of the vertical.
  - c. Lengthening of Stride. This is a variation of the Working saddle gait; the horse covers more ground while maintaining the same tempo, consistent rhythm as in the Working saddle gait. Speeding up is a fault.
  - d. Free Saddle Gait. The Free saddle gait will show moderate lengthening of stride and frame compared to the Working saddle gait. Without hurrying, the horse goes forward with clearly lengthened steps, with impulsion from the hindquarters and uphill balance. The rider allows the horse to carry the head a little more in front of the vertical than at the Collected and the Working saddle gait. The horse's neck is "out", down and forward, with the nose slightly in front of the vertical, with a loose rein and the poll at approximately the same height as the wither (the neck is level). The steps should be consistent, the whole movement balanced and unconstrained, while maintaining a consistent rhythm.



# **Western Dressage Competition Rules**

All owners, and riders MUST be a member of WDAA to compete in the Western Division. You may join WDAA at www.westerndressageassociation.org.

#### **Amateur Status**

If you are entering amateur classes, you must submit a WDAA DECLARATION OF AMATEUR STATUS form . Please read the form and provide needed documents accordingly. If you select option 1 (you possess an "ACTIVE" amateur card from USEF, AQHA, APHA or any other equestrian association), you must also submit a copy of the card.

If you are found to NOT be an amateur, you will forfeit your entries with no refund Junior Status: Riders are eligible to compete as juniors if they are 17 years of age or less at the beginning of the 2020 competition year (December 1, 2019 – November 30, 2020). GR 103.

#### **All Decisions Are Final**

All decisions of equipment checkers, show secretary, and judges are final. There is no protest covenant at this non USEF licensed event.

#### **Class Restrictions**

- Horses may be ridden by two riders. Each horse/rider combination requires a separate entry with all signatures and emergency contact. WD 102
- No horse may be ridden in the same class number more than once (even with a different rider) per WD 102.2
- Horse/rider combinations showing in walk/jog horsemanship classes are not eligible for other horsemanship classes or any test other than Introductory Level (Different horse/rider combinations are eligible for other rail classes and tests)
- Horses may only compete in levels that are adjacent with the same rider. For example, a horse may not be ridden in a basic level test and a level two test UNLESS with a different rider. WD 102.
- A horse may be ridden by a maximum of two riders. WD 102.

#### **Exceptional Rider Classes**

Riders entered in Exceptional Rider and Coached classes may not cross enter into other classes in the show. Participants must abide by all USEF regulations pertaining to attire, tack and equipment for the recognized show. Reference GR821 for additional information.

#### **Tests**

We will be using the 2017 WDAA/USEF Western Dressage tests - www.westerndressageassociation.org

#### **Attire and Equipment**

USEF rules and guidelines will be used for attire and equipment. For more information please review the USEF rule by clicking this link WD 120 121 122 123.

#### Other

Every class offered herein which is covered by the rules and specifications of the current rules and of the current USEF/WESTERN DRESSAGE rules will be judged in accordance therewith.

#### Horse Lifetime Points & Awards Program

# WDAA Horse Lifetime Points & Awards Program

The WDAA Horse Lifetime Points & Awards Program tracks points achieved by a horse throughout their Western Dressage career.

Points must be earned at WDAA recognized shows (find shows under Events on WDAA website)

Open to all horses, ponies, and mules regardless of breed, type, age, etc.

Points may be earned with more than one rider.

Owners and persons participating and/or riding a horse in the program must be current WDAA members in good standing.

Points awarded at all WD levels and Freestyle tests, as well as for rail classes.

WDAA World Championship Show test/classes earn triple points.

**USEF shows** with a USEF-licensed Western Dressage judge earn double points. Check the WD judge directory on the WDAA home page under "Important Links" to see whether your judge qualifies for double points.

#### **Program Fees**

- Horse Enrollment Fee: \$100
- · Annual Recording Fee: \$50
- Test Submission Fee: \$10/test or rail class



#### Where to Get More Information

#### Email

info@westerndressageassociation.org Kathy@westerndressageassociation.org

#### Website

http://westerndressageassociation.org/ wdaa-horse-lifetime-points-and-awardsprogram/

# Awards for Points Earned in WDAA Recognized Shows

- WDAA Register Of Merit = 35 points
- WDAA Register Of Achievement
   = 100 points
- WDAA Register Of Excellence = 200 points
- WDAA Bronze Medalist = 300 points with at least 5 tests Level 1 or higher
- WDAA Silver Medalist = 400
   points with at least 5 tests Level
   2 or higher
- WDAA Gold Medalist = 500 points with at least 5 tests Level 3 or higher
- WDAA Supreme Champion = 700 points with at least 5 tests Level 4 or higher



"I have always been so very impressed with the work that The Dressage Foundation does. They make a tangible difference in the lives of their grant and scholarship recipients. It is a top-notch organization and one that we want to support."

Gail Matheus, Spotlight Horse Shows
Spotlight Horse Shows, a division of Stonegate, LLC, is a
Corporate Sustaining Partner of The Dressage Foundation.



# Paint Alternative Competition Program (PAC)

#### **Description**

Through the Paint Alternative Competition Program (PAC), you can get recognition for accomplishments in competitive events or just spending time in the saddle. Your accomplishments can be recorded on your registered horse's official lifetime performance record through PAC.

#### **Easy to Enroll**

An APHA or AjPHA membership is required to enroll and participate in PAC. The horse owner must be a member to receive any awards from the association. Annual enrollment of the horse in PAC is required, even though you don't have to own the horse.

An exhibitor's report form must be submitted within 30 days of the event or a PAC Riding Log must be submitted monthly. Forms can be found on our website at <a href="https://www.apha.com/pac/forms">www.apha.com/pac/forms</a> or online submittal is available at www.aphaonline.org/aphaonline/index.aspx.

You have 90 days to make any corrections once the PAC information is posted.

#### **Awards**

- Certificate of Recognition: A minimum of 20 credits in any one approved category
- Certificate of Achievement: 60 or more credits in any one approved category
- to the top 5 horses who earn the most
- PAC Year-End awards are presented to the top 5 horses who earn the most
- credits in one category along with recognition in the Paint Horse Journal.
- Six PAC Top Five awards go to the top five horses earning credits in at least six different categories in both Open and Youth categories.
- The title of Six PAC Champion will be given to any horse that places first in at least six different categories on the PAC Leader's List in a single year.
- The PAC Versatility Champion will be awarded to a horse that has earned a PAC Certificate of Achievement award in five (5) different Open PAC categories.
- The PAC Youth Versatility Champion will be awarded to a horse that has earned a PAC Certificate of Achievement award in five (5) different Youth PAC categories.

#### **PAC Categories in this Show**

Dressage – Includes Dressage, Western Dressage, and Eventing Dressage

For more information on joining PAC, call (817) 834-2742 or e-mail pac@apha.com.